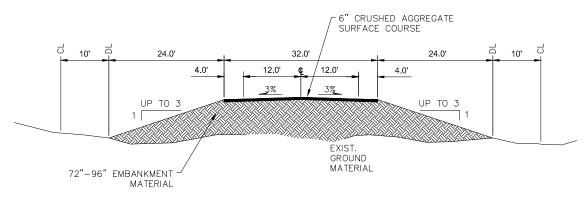
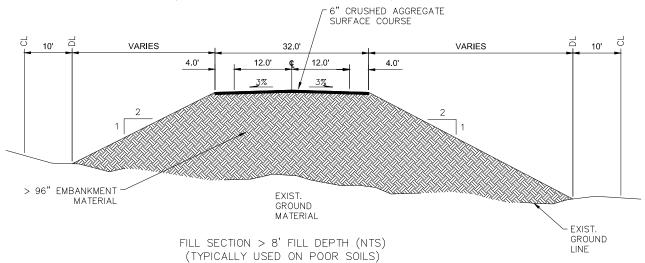



FILL SECTION < 6' FILL DEPTH (NTS) (TYPICALLY USED ON GOOD SOILS)



FILL SECTION 6' TO 8' FILL DEPTH (NTS) (TYPICALLY USED ON MODERATE SOILS)





TYPICAL FILL SECTIONS FOR FULL BUILDOUT (PHASE III)

Ambler Mining District Industrial Access Project

April 15, 2016

Figure 2-7